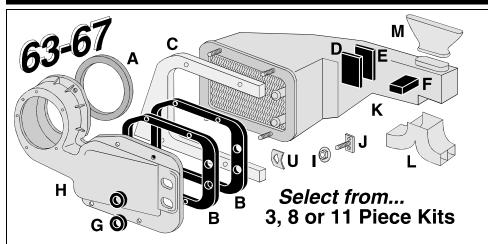
44 Dr REBUILD Credit Card ORDERING ONLY on (800) 8669 DOC



Heater Box Rebuild Kits

These were developed using my own Corvettes and new GM parts to offer an improved design with an original appeanance.

They are the standard all others are meaured by – and poorly copied by most.

Choose the Kit that Suits your Needs

63-67 **3 Piece** Heater Box Seal Rebuild Kit Includes seals **A,B,C** 8844207 **17.50** 63-67 **8 Piece** Heater Box Seal Rebuild Kit Includes seals **A,B,C,D,E,F,G** 8844107 **22.50**

63-67 11 Piece Heater Box Seal Rebuild Kit
Includes seals A,B,B,C,D,E,F,G plus staple wire to
mount defroster seal, semi-tubular Aluminum rivets to
reassemble to boxes & instructions 8844007 28.50

Individual Heater Seals

	illulviduai i leatei	ocais	
Α	Blower Motor Mounting Gasket	8846110	5.00
В	Outer or Inner Firewall Box Seal		
	Some models use 2 of this seal.	8846108	9.00
С	Inner Box Seal mounts with core	8846109	8.00
D	Hot Air Shut Off Seal	8846112	2.50
Ε	Cold Air Shut Off Seal	8846113	2.50
F	Defroster Shut Off Seal	8846114	2.75
G	Core Pipe Seals with the proper 5/8" 8	& 3/4" I.D. to	
	fit on the different core pipes. Pair	8846111	4.00

Heater Boxes & Mounting

H Outer Heater Box Cover on Firewall
These are quality fiberglass reproductions smooth on both sides & include blower motor backing plate. The 64-67 has the reinforcements around the core pipe & blower motor openings. 63 lacks these features.

63 Outer Heater Box Cover 8846598 238.50 64-67 Outer Heater Box Cover 8846500 238.50 63-67 Replacement Heater Box Cover 8846400 225.00 63-67 Cam Plastic Roller mounts on the inner box

hot air control mechanism. NOS 8862215 7.50
63-67 Outer Box Firewall Mounting Nut 7 Piece Set
OEM wide flange. Does 1 car. 8846116 2.95
63-67 Inner Heater Box 5 Piece Mtg Kit

mounts inner box to firewall, plus defroster duct & lower "Y" duct together. 8848160 **0.00**

J 63-67 Firewall "T" Bolt & 2 Mounting Rivets
Mounts boxes; 1 used in the center of the firewall &
3 on the RH firewall. NOS 8846118 13.00

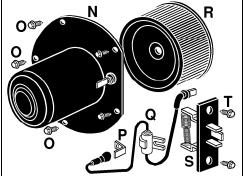
K 63-67 Inner Heater Box Assembly
Quality match molded fiberglass, with the steel rear
core support plate, hot & cold air doors, defroster door
& control linkages & mechanism for these doors & 4

studs installed. Ready to bolt in. 8846502 370.00 L 63-67 Heater Box Lower "Y" Shaped Duct Screws to main heater box. 9222422 145.00

M 63-67 Heater Box Upper Defroster Duct

Attaches to underside of dash. 9222420 89.50

Blower Motor



N 63-67 Heater Blower **Motor** 8862203 **78.5**

O 63-67 Blower Motor Mounting Screw 5 Piece Set Does 1 car. 8862202

P 63-67 Blower Motor Ground **Terminal**This Brass 90 degree terminal connects the wiring harness to the blower motor. 8862200 **4.9**9

Q 64-67 Blower Motor Capacitor helps remove radio static. An excellent Delco replacement that requires reusing your factory capacitors male & female wire terminal ends. 9220398 57.50

R 63-67 *Delco* Blower Motor Fan
A quality plastic replacement. 8862210 **25.00**S 63-67 Blower Motor Resistor

 S 63-67 Blower Motor Resistor
 8850140
 9.95

 Regulates Hi-Low motor speed.
 8850143
 7.00

 Harness Connector with wire leads
 8850143
 7.00

 T Resistor Mounting Screws Pair
 8850141
 1.95

project pointer

An Inexpensive Solution to Broken "Push Pull" Cables

63-67 Heater "Push Pull" Cable Repair Kit
Includes 4 foot piece of authentic diameter tempered
steel cable and instructions. Requires minor brazing,
grinding and filing. The RH defroster cable requires
approximately 34" 8852204 0.00

56-82 Heater Core Selections

Delco Brand heater cores are only available on special order at \$114.-\$157. As an economical alternative we offer other North American = **NA** (Canada, US, Mexico) and Far Eastern = **FE** (Asia, China, Taiwan) replacements.

56-62 Heater Core **NA** 8860201 **149.50** 56-62 Heater Core **FE** 8860301 **109.00**

U 63-67 Core Support Plate Mounting Nut 4 Piece Set except AC; flat spring style mounts core support plate to the heater box. Does 1 car. 8846115 63-67 Core except Air Cond. NA 8860203 78.50 63-67 Core except Air Cond. FE 8860303 65.00 W 63-67 Core with Air Cond. NA 8860205 69 00 X 68-79 Core except Air Cond. NA 8860205 69.00 68-79 Core except Air Cond. FE 8860305 59.00 8860208 68-77 Core with Air Cond. NA 69.00

 68-77 Core with Air Cond. FE
 8860308
 59.00

 Z 78-82 Core with Air Cond. NA
 8860209
 69.00

 78-82 Core with Air Cond. FE
 8860309
 59.00

 78-82 Core Mounting Clamp 2 reqd
 8860207
 10.00

 78-82 Clamp Mtg Screw 4 Piece Set
 8860210
 2.50

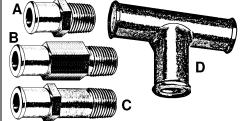
Hose Fittings

 A 58-82 Intake Fitting 5/8" use to attach attaches the 5/8" heater hose
 8847110
 8.00

 58-62 Water Pump Nipple
 1062105
 6.30

 A quality replacement.
 1062301
 8.40

 A quality replacement.
 1062301
 8.40




Water Pump Fittings use to attach the 3/4" heater hose exc 55-58 Curved Fitting for 5/8" hose 8847112 16.45 59-62 Curved Fitting for 3/4" hose 8847114 16.45 61-62 90 degree Fitting for 3/4" hose 1062104 17.50 **B** 63-72 except AC & 73-82 Fitting 1062306 11.25 C 63-72 with AC Fitting NOS 1062308 9.45 63-70 Heater Delete Hose Cap Blocks off 3/4" heater hose. 8847130 **14.95**

D 63-67 Expansion Tank "T" Pipe with Zinc Plating, plus Flared Ends to prevent water leaks. 1219205 14.00

How to Repair Cracked Heater Boxes

Thoroughly clean off paint, oil & dirt. Grind up scrap dark gray hard plastic for filler. Mix this with clear epoxy cement and fill in the cracks. For larger areas, it may be necessary to cut scrap plastic pieces to fit the damaged area. Cut with hacksaw and grind to fit. It may require several applications to completely fill these areas. Build up this filler above the actual surface of heater box. After epoxy filler has cured, use wet-dry sandpaper (use it wet) to restore the factory contours. Use a small sanding block on flat areas to remove surface irregularities. Refill and sand as necessary. Finish with a few spray coats of clear semi-gloss polyurethane This last step will restore that semi-shiny finish. Lastly, do not over tighten the mounting nuts.



2.50